DELHI ENGLISH ACADEMY

(CBSE Affiliated Sr. Secondary School)

Phone No.: 8810270723, 9871568191, 9711425565

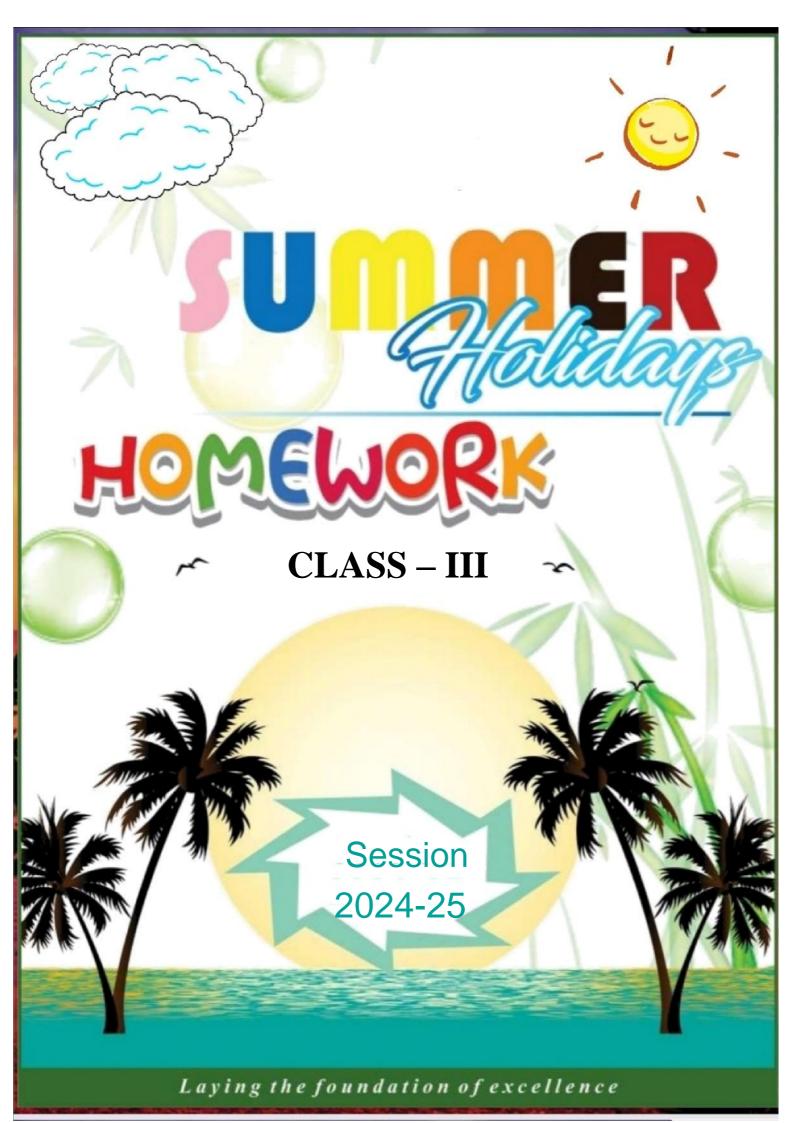
E-mail: delhieng lish a cademy 1998@gmail.com

Website: www.deadwarka.in

: Delhi English Academy School Dwarka New Delhi







Dear Parents and Students,

Summer holidays commence from May 16th 2024 to June 29th 2024. The school will reopen on July 1st,2024.

It is summer vacation time, a time to relax as well as to get fruitfully occupied in scholastic and co-scholastic areas. Keeping this thing in mind, we have designed interesting Projects/ Assignments to be completed during the summer vacation. This would encourage in-depth learning, strengthen concepts and prepare ground for improve academic output.

It will not only enable you to recapitulate what was taught but will also help you to connect yourselves to the various learning process.

As parents, kindly motivate and lend support to your childern and ensure that they complete the given work well-in-time and the best of their ability. Your encouragemnet can actually make a huge difference to the ultimate learning outcome of these projects.

Guidelines for Holiday Home Work:

- Holiday Homework will be assessed and awarded on the basis of neatness, creativity and timely submission.
- All projects/ Homework to be done as specified.
- Work to be done neatly, creatively and relevant to the questions given.
- Practice one page English and one page Hindi handwriting everyday.
- Preparation should also be continued keeping PT1 exam in mind.
- Take printouts on A4 (as directed) size sheets and do the assignments neatly, and paste worksheets in subject notbooks.
- Holiday Homework submission date, 5th July 2024 (Friday).

General Instructions:

- 1. Sing your school prayer and do yoga daily in the morning.
- 2. Involve yourselves in household chores.
- 3. Make a summer diary, to paste photographs of special days and write about them.
- 4. Practice English conversation with your friends or siblings.
- 5. Enhance your test buds with lots of veggies and seasonal fruits.
- 6. Take up a gardening project. Plant some seed in a flower pot and water it or water the plants in your house.

Subject: English


Activity:


• Make a poster (on A3 Size sheet) on the dresses worn in Andaman and Nicobar Islands. Use shells, twigs, straws, colours, decorative material, etc. to make it more attractive.





• Make outer cover page (using A4 size sheet) of any story students will have to choose. Use decorative material, colours etc. to make it more beautiful.







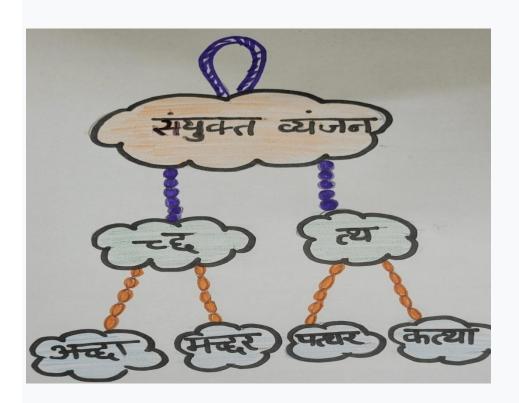
Subject: Hindi

Activity:

• चार्ट पर अंडमान निकोबार द्वीप समूह के प्राचीन स्मारकों के बारे में कुछ पंक्तियाँ लिखिए। (चित्र भी चिपकाएं)



• संयुक्त व्यंजन व उससे बने शब्दों की वॉल हैंगिंग बनाइए ।



Subject: Mathematics



Activity 1:

- 1. How many islands do Andaman and Nicobar have?
- 2. How many islands are inhabited?
- 3. Name any 5 Islands of Andaman and Nicobar. Write their population in the Indian system and International system of numeration. (On A3 size sheet in decorative manner)

Activity 2:

Paste 10 pictures of monuments/temples in the shape of 2D & 3D of India on a chart paper and decorate it.

Subject: E.V.S.

Activity:

• Make a beautiful collage on A3 size sheet (any color) on the famous tourist places of Andaman and Nicobar Islands.



• Make a model on Rain Water Harvesting.



Subject: Computer

• Make a collage on the different festivals celebrated in Lakshadweep by using MS Word and also take a printout for the same to submit.



Subject: Drawing

• Make one big toy of Andaman and Nicobar with colourful clay.

(CBSE Affiliated Senior Secondary School)

Holiday Homework Worksheet

<u>Class – III</u>

$\underline{Subject-English}$

01	. Rearrange the	e words given	below to	o make a	meaningful	sentences.
~ -		- · · · ·				

1.	their birds wings fly with
2.	cannot see blind man a
3.	my book is where
4.	in ducks water swim
5.	beautiful flower the rose is a
6.	mr sharma teacher is english our
7.	the faithful dog is a animal
8. 1	Forty this book pages has
9. §	glass the broke who
10.	see we with eyes our

Q2. Spot the Subjects and the Predicates in these sentences.					
	Subjects	Predicates			
1. Kangaroos jump.					
2. Hummingbird is the smallest of all birds.					
3. Tina came home at 5 p.m.					
4. Mahatma Gandhi was a great leader.					
5. This book has many beautiful pictures.					
Q3. Make sentences using given words.					
1. observe					
2. ripened					
3. breeze					

(CBSE Affiliated Senior Secondary School)

Holiday Homework Worksheet

Class - III

<u>Subject – Hindi</u>

प्र.1-	निम्न में से कौन से शब्दों में आगत ध्विन का प्रयोग हुआ है—				
	डॉक्टर, चंद	द्मा, अँगूठी, डॉल, फ़र्श, ज़मीन, लड़का			
	,				
	~ ~ ~ ~	× 0 , 0			
प्र.2-	दिए गए वर्णी मे	में अनुनासिक अथवा अनुस्वार के चिन्ह बनाये -			
i.	अगूठी				
ii.	नीद				
iii.	पख				
iv.	दात				
प्र.3-	भाषाओं के अ	भागे उनकी लिपि लिखें -			
i.	हिंदी				
ii.	अंग्रेज़ी				
iii.	उर्दू				
iv.	पंजाबी				
v)	संस्कृत				

(CBSE Affiliated Senior Secondary School)

Holiday Homework Worksheet

Class - III

Subject - Mathematics

Q1.	Tick) the	correct	option:
Q	1 1012	 ,	COLLECT	opuon.

- 1. The place value of 7 in 4738 is
 - a) 7 ()
- b) Hundred ()
- c) 700 ()

- 2. The sum of 35 + 89 is
 - a) 124 ()
- b) 123 ()
- c) 121 ()
- 3. To check a subtraction problem, we need to
 - a) add ()
- b) subtract ()
- c) add & subtract ()

Q2. Colour the boxes with even number yellow, colour the boxes with odd numbers pink.

43.21	6.665	43	9007	20	1234	2223
998	119	1095	76	1347	13	42

Q3. Use the digits to make the smallest and the greatest numbers -6, 4, 5 and 8.

Digits	Smallest Number	Greatest number		
6,4,5,8				

Q4. Arrange in columns and solve:

- 1. 134 + 286
- 2. 1000 234

Q5. Solve the word Problems:

- 1. 849 passengers were travelling in the metro. 67 more passengers boarded the train from Rajiv chowk. How many passengers are in the train now.
- 2. There were 256 litre of milk in a drum. The milk man added 842 litres of milk on it later, he sold milk 562 litres of milk. How much milk was left?

(CBSE Affiliated Senior Secondary School)

Holiday Homework Worksheet

<u>Class - III</u>

Subject – E.V.S.

Q1. Name the following:					
a) Two plants that we are able to recognize by smelling their leaves.					
b) Two plants that grow in	warm places.				
c) Which part of plant is kr	nown as the kitchen of the	plant?			
d) Which body part of a bin	d helps it to change the di	rection during flight?			
e) Two aquatic birds.					
Q2. Multiple Choice Quest	ions (MCQs)				
Tick the correct answers:					
a) Which of the following i	s not used by the weaver	bird to make it's nest?			
(i) twig	(ii) cloth	(iii)grass			
b) Which of the following	features help a bird to fly?				
(i) hollow bones	(ii) strong beak	(iii) flight muscles			
c) Turtles swim with the he	elp of				
(i) fins	(ii) webbed feet	(iii) flippers			
d) An animal X has legs bu	t it crawls on the ground.	Identify X			
(i) snake	(ii) earthworm	(iii) turtle			

(CBSE Affiliated Senior Secondary School)

Holiday Homework Worksheet

Class - III

Subject - Computer

Q1. Match the Following:

A]	В	
1) Laptop	Railwa	ys &Airports	
2) Desktop	Schools		
3) Special purpose pen	small in size		
4) Making time table	large in	n size	
5) To print bills	Tablet computers		
Q2. Write true / false:			
1) A Computer always gives correct result	()	
2) A computer is an electronic machine.	()	
3) A computer has no feelings.	()	
4) A computer cannot work continuously	()	
5) Computers do not help in the school library.	()	
3) Computers do not help in the sensor notary.	(,	

